



DR. RENE SPRY

PRINCIPAL



JULIE KALE

ACADEMIC FACILITATOR



CONNIE
ABERNATHY

4TH GRADE TEACHER





- Located in Claremont, NC
- 1 of 13 Catawba County Elementary Schools
- 547 Students
- 72% Low income students
- 232 Minority students
- K-6
- 32 Teachers
- 4 teachers with 0-3 years experience
- 4 teachers in 2022 that were red (ineffective)

Oxford 2021-2023 Testing Data

21 and 22 data DOES include 2nd admimistartion

ELA Grade Level Data

	2021	2022	2023	23 Dist. Avg.
3rd	34.2	25.8	26.1	41.9
4th	37.6	52.8	45.1	49.8
5th	25.7	39.8	44.4	42.9
6th	45.1	39.1	50.0	52.0
Overall	36.1	38.3	42.1	

Setting goals is the 1st step in turning the possible into the impossible.



- Antoine de Saint-Exupery



HOW DID WE START?

- Establish PLCs
- 1 PLC a week with team (grade level teachers, principal, and AF)
 - Planning a week with team (grade level teachers and AF)

RESTART

- Plan with deconstructed standards
 4th grade and 1st Grade examples
- Give common pre and post assessments
- Pre and post assessment data on data wall
- Aligning tasks, lessons, activities, etc. to the deconstructed standards





Pivoting is a term that describes the process of changing direction when the current strategy is not delivering the desired results.




Pivot thinking about planning time


 Monitoring by Principal and Assistant Principal


Accountability to the Team


Re-thinking assessment data and data walls



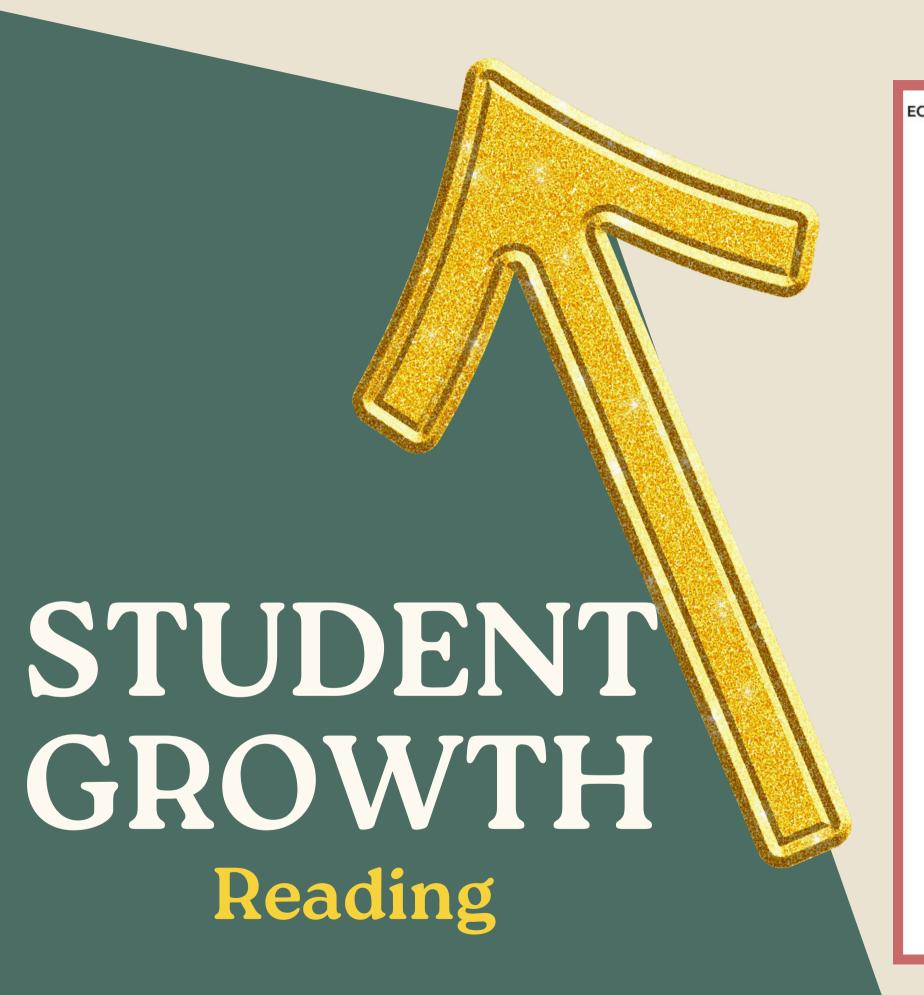




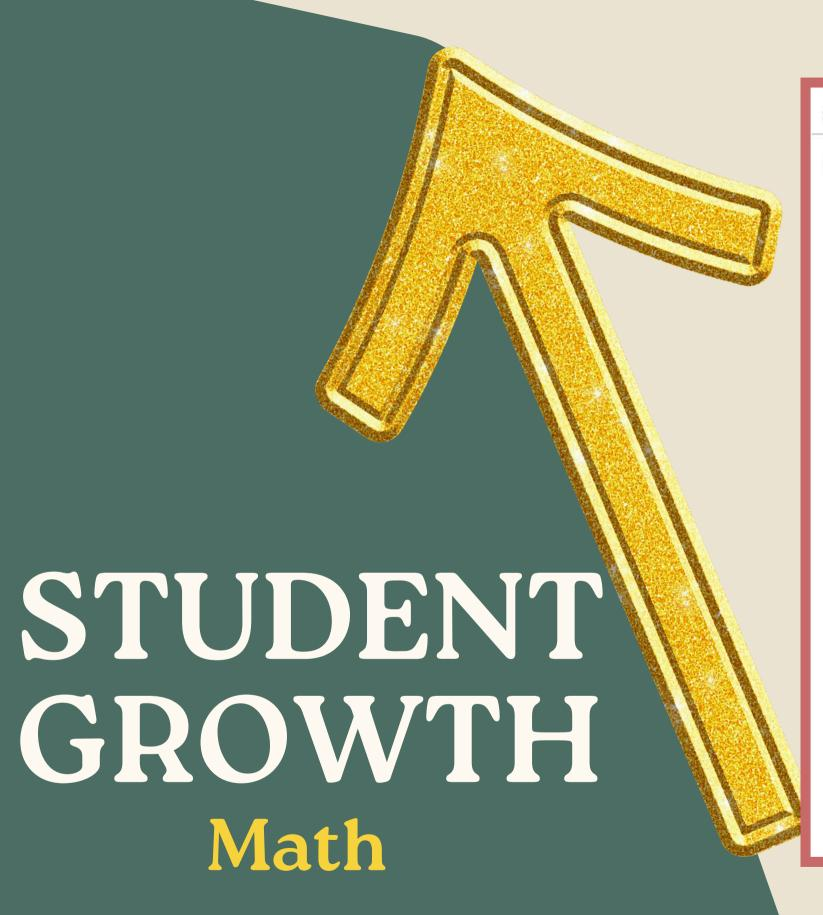








	2019	3	Meets Expected Growth
		4	Meets Expected Growth
		5	Meets Expected Growth
		6	Meets Expected Growth
		Across Grades	Meets Expected Growth
	2021	3	Meets Expected Growth
		4	Meets Expected Growth
		5	Does Not Meet Expected Growth
		6	≈ Exceeds Expected Growth
		Across Grades	Meets Expected Growth
	2022	3	Does Not Meet Expected Growth
		4	Meets Expected Growth
		5	Meets Expected Growth
		6	Meets Expected Growth
		Across Grades	Does Not Meet Expected Growth
	2023	3	Meets Expected Growth
		4	Meets Expected Growth
		5	Meets Expected Growth
		6	Meets Expected Growth
		Across Grades	Meets Expected Growth



Subject	← Year	← Grade	Growth Indicator
EOG Math - Gain	2019	4	Meets Expected Growth
		5	Does Not Meet Expected Growth
		6	Exceeds Expected Growth
		Across Grades	Meets Expected Growth
	2021	5	Exceeds Expected Growth
		6	Exceeds Expected Growth
		Across Grades	Exceeds Expected Growth
•	2022	4	Meets Expected Growth
		5	Does Not Meet Expected Growth
		6	Meets Expected Growth
		Across Grades	Meets Expected Growth
	2023	4	
		5	Exceeds Expected Growth
		6	Meets Expected Growth
		Across Grades	Exceeds Expected Growth

PLC/GLP

STANDARDS PROCESS

Reading Standard(s):_

- Review the deconstructed standard.
- Create a pre and post assessment that align to the deconstructed standard.
- Analyze preassessment data to guide your instruction.
- Align tasks, lessons, activities, etc, to the deconstructed standard.
- Analyze post assessent data.
- Create a plan for the students who did not show mastery of the standard.

What are we doing now?

Continuing work from previous years

Alignment of pre and post assessments

Analyzing pre assessment data to guide your instruction

Creating a plan for students who do not show proficiency in post assessment



Questions?

Rene_Spry@catawbaschools.net

Julie_Kale@catawbaschools.net

Connie_Abernathy@catawbaschools.net